Northumbria Research Link

Citation: Painter, Colin Seaward (1986) The uses of art. Doctoral thesis, Newcastle Polytechnic.

This version was downloaded from Northumbria Research Link: https://nrl.northumbria.ac.uk/id/eprint/15743/

Northumbria University has developed Northumbria Research Link (NRL) to enable users to access the University's research output. Copyright © and moral rights for items on NRL are retained by the individual author(s) and/or other copyright owners. Single copies of full items can be reproduced, displayed or performed, and given to third parties in any format or medium for personal research or study, educational, or not-for-profit purposes without prior permission or charge, provided the authors, title and full bibliographic details are given, as well as a hyperlink and/or URL to the original metadata page. The content must not be changed in any way. Full items must not be sold commercially in any format or medium without formal permission of the copyright holder. The full policy is available online: http://nrl.northumbria.ac.uk/policies.html

Some theses deposited to NRL up to and including 2006 were digitised by the British Library and made available online through the <u>EThOS e-thesis online service</u>. These records were added to NRL to maintain a central record of the University's research theses, as well as still appearing through the British Library's service. For more information about Northumbria University research theses, please visit <u>University Library</u> <u>Online</u>.





Volume 2

•

THE ILLUSTRATIONS

These photographs have been selected to illustrate the thesis

and should be seen in relation to the text. Technically they have obvious limitations.

The camera was hand-held in all cases. No lighting additional

to what was available in the settings was used. Although 400 ASA

film was used to accommodate a wide range of unpredictable

lighting situations, there were times when objects were hung in

such dark places that the shutter speed setting was too slow for

reliable results to be achieved with a hand-held camera.

Objects were often hung inaccessibly - too high to achieve a direct frontal shot, or obstructed by furniture. Reflections on the surfaces of pictures (particularly those under glass) were sometimes impossible to eliminate. They could only be minimised by photographing at oblique angles. Both these factors resulted

in many rectangular objects being documented in varying degrees of perspective.

Sometimes it was necessary and possible to remove objects from the wall to photograph them. In these cases the background is 'arbitrary' - the surface of a chair for example, on which an object might be laid while the picture was taken. These cases are indicated with an asterisk following the number. In all other cases objects are photographed in their locations on the wall.

Numbering

.

The first number under each photograph indicates its place in this file and locates with the main text. The numbers or letters after the oblique stroke show the part of the Survey in which

the object was found. (FA = Fine Art Sample; 1 = Area 1; 2 =

Area 2; 3 = Area 3; 4 = Area 4). Asterisks denote that the

object was taken off the wall to be photographed and that the

•

background in the photograph is arbitrary.


•

•

THE USES OF ART

A comparative study, in Newcastle-upon-Tyne, of the objects and images that the fine art community and the general public hang on the walls of their homes, and their attitudes towards them. Colin Seaward Painter













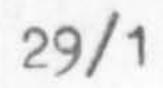


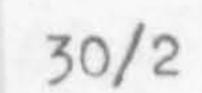
27/4

28/FA












34/4

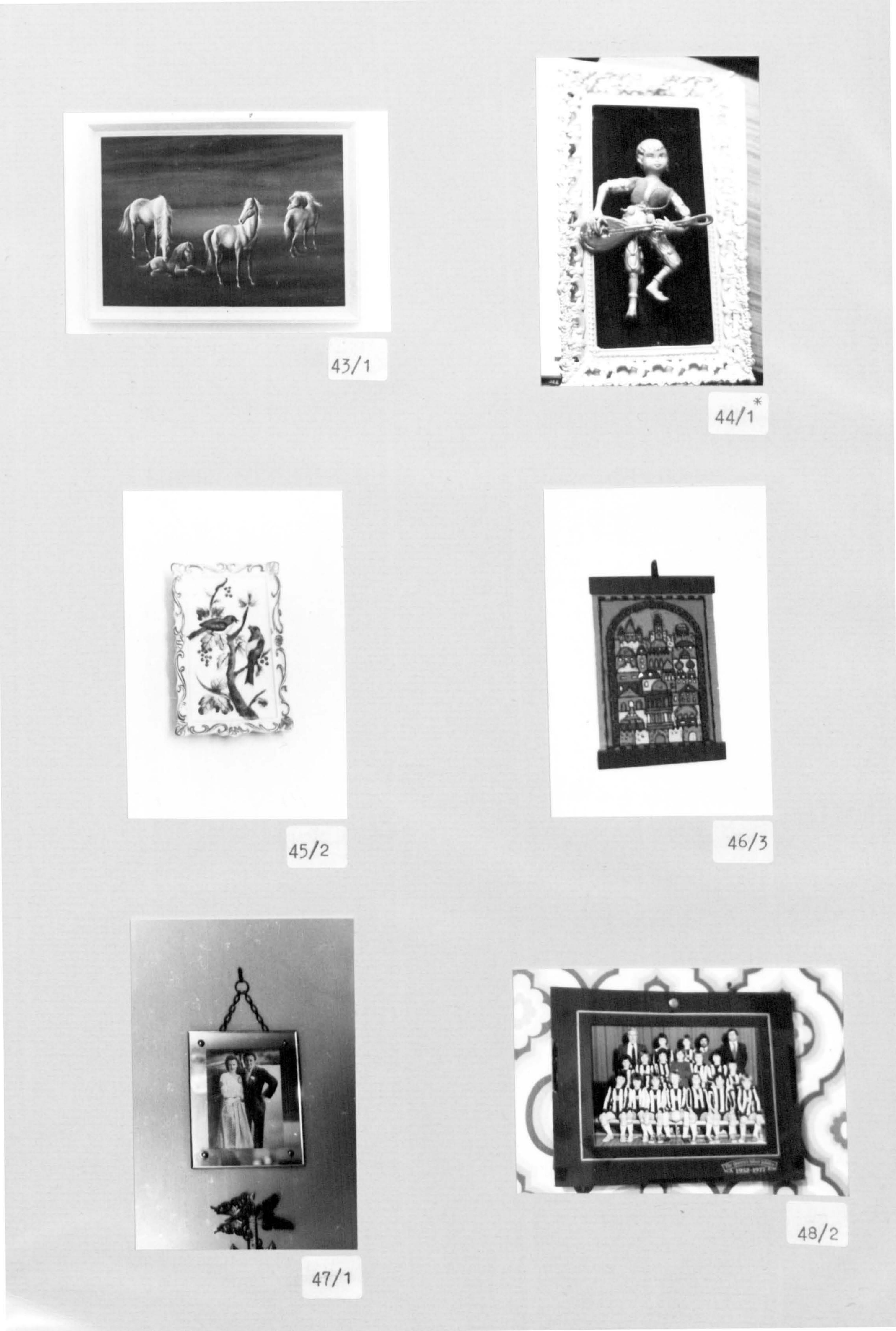





35/2













58/FA






57/FA







76/FA







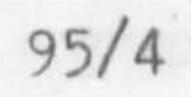


82/FA











96/4










































•


















175/3

176/3








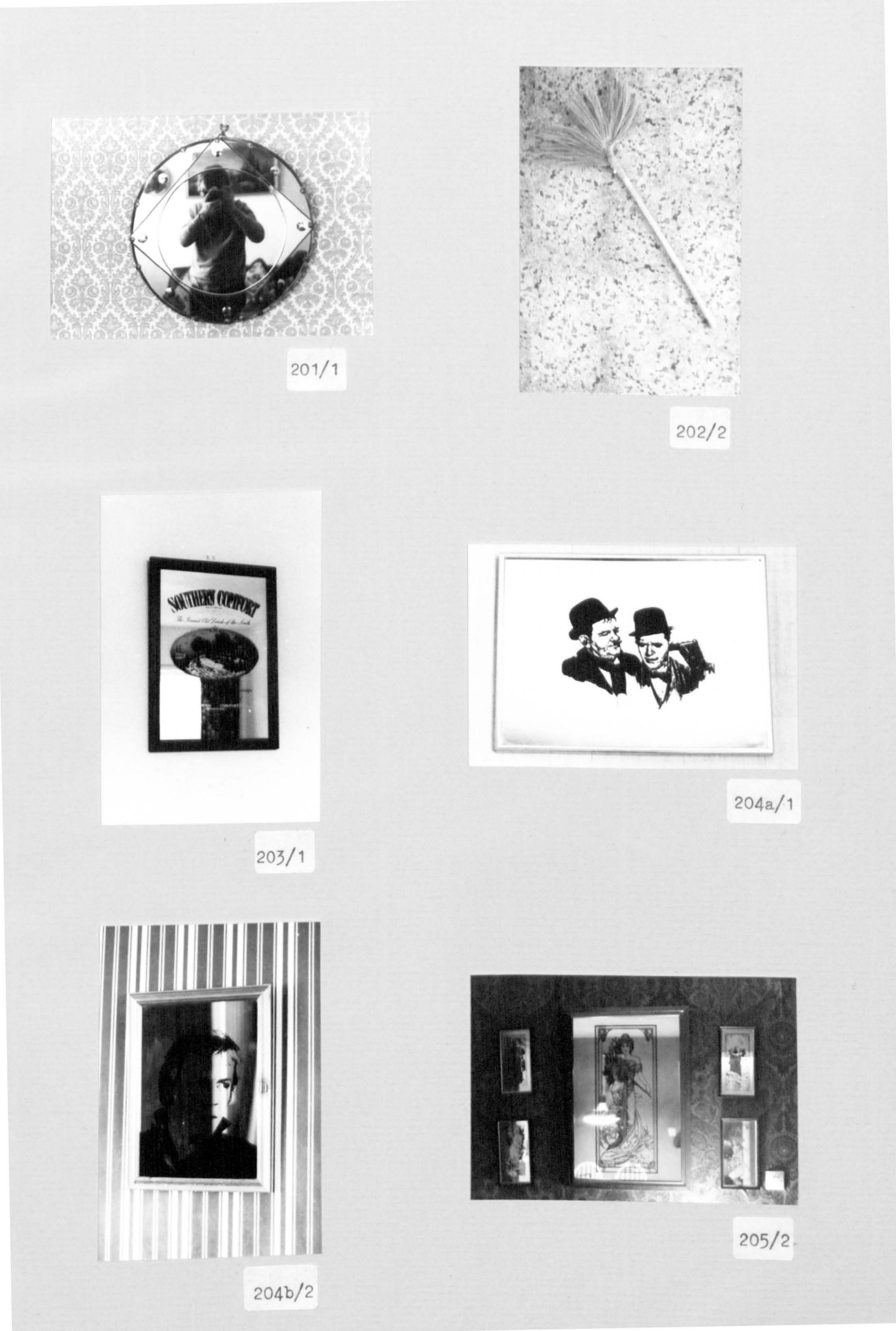



















207/2






215/1






217/2










229/2





2380/1



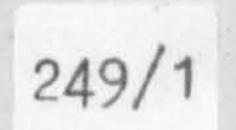








246/2

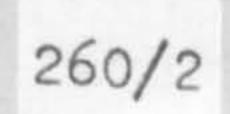






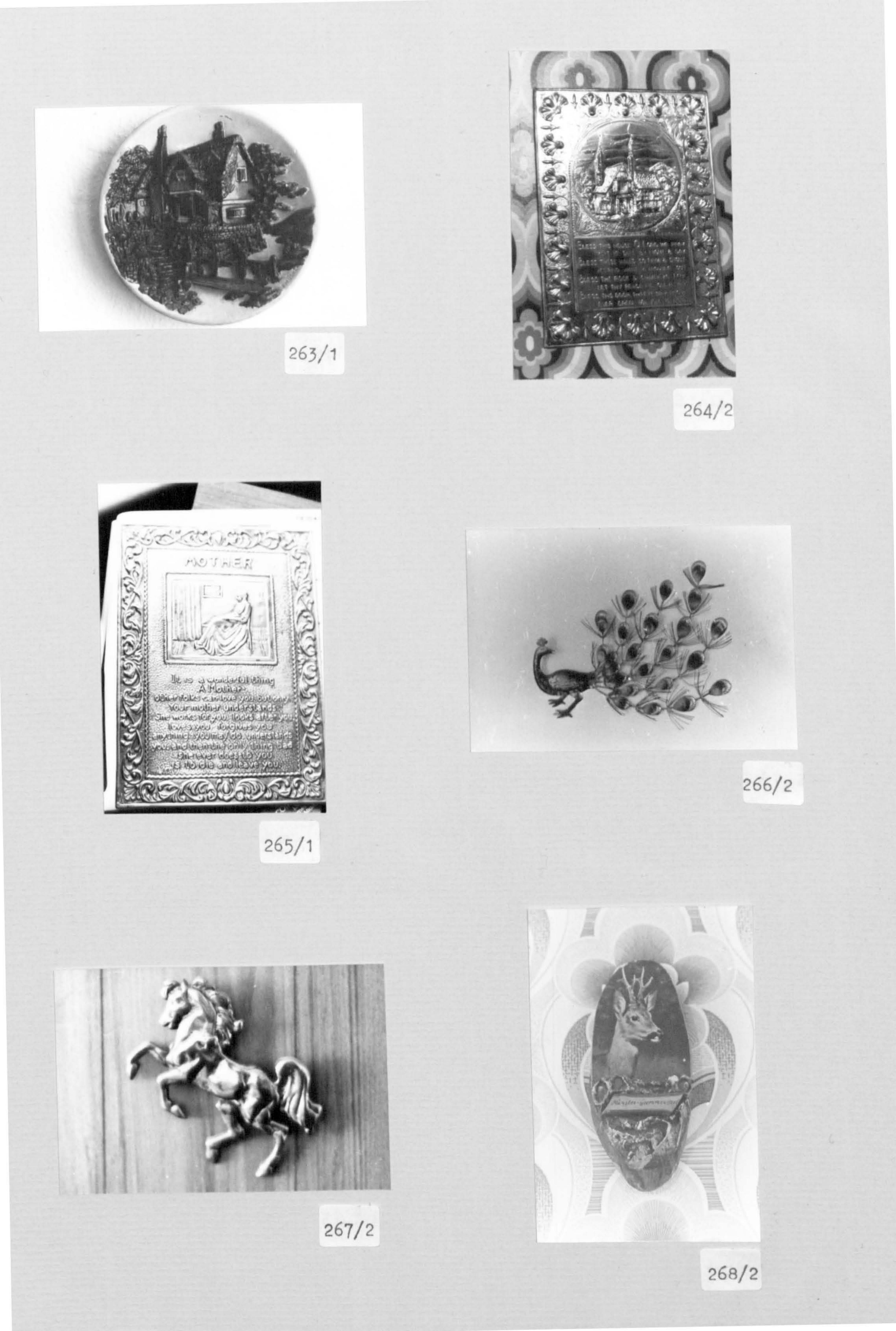

















274/1



279/FA





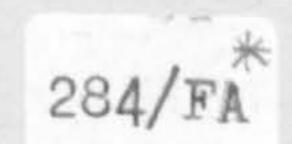
281/FA

283/FA

282/FA




















293/FA

294/FA






295/FA



296/FA











304/4










325/2



su







1200







339/2 340a/2

